### Clusters of cold dense nuclear matter and their registration with the MPD vertex detector

#### **Vladimir Vechernin**

Saint-Petersburg State University v.vechernin@spbu.ru

#### **Cumulative Particle Production**

Production of particles from nuclei in a region, kinematically forbidden for reactions with free nucleons.

#### **Cumulative Pion Production**

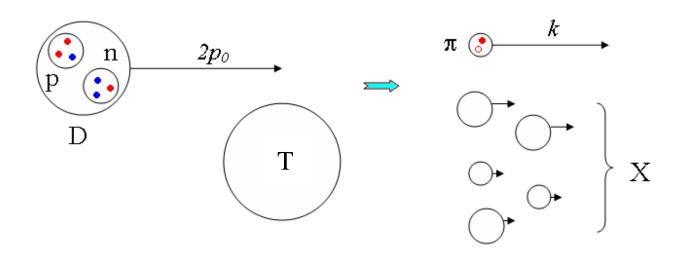
1970 - Dubna – beams of relativistic deutrons ( $p_0$ =5 GeV/c/nucleon) Stavinskiy V.S. =>

Fragmentation of projectile deuterons, D, on some target, T. Baldin A.M. et al., Yad.Fiz. 18 (1973) 79

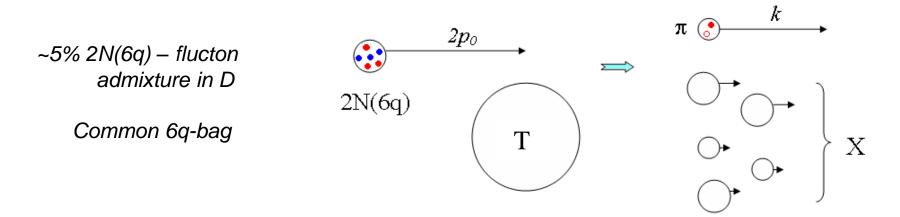
$$D + T => \pi + X$$

 $p_0 >> m_N$ :  $p_0 < k < 2p_0$  - cumulative pions

Later – superconducting Nuclotron. Now – NICA.



Flucton – intrinsic droplet of dense cold nuclear matter in a nucleus *Blokhintsev D.I., JETP* **33** (1957) 1295 (2N flucton – 6 quark state)



Fragmentation of projectile nucleus <=> Fragmentation of target nucleus (the same phenomenon in different frames of reference)

Cumulative fragmentation of target nucleus:

The 1st experimental observations of the backward particle production in p+A collisions on a fixed target nucleus:

G.A. Leksin et al., ZhETF 32, 445 (1957) L.S. Azhgirej et al., ZhETF 33, 1185 (1957) Yu.D. Bayukov et al., Izv. AN SSSR 30, 521 (1966)

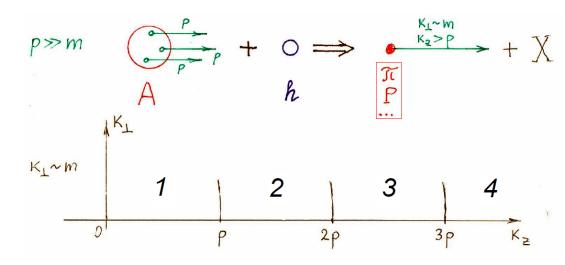
The Reserford-like experiments indicating the presence of droplets of dense nuclear matter in a target nucleus (fluctons).

#### Kinematics of cumulative production

#### Fragmentation of projectile nucleus

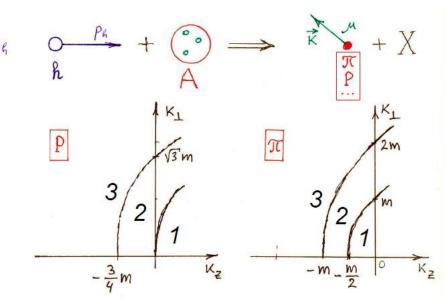
$$x\equiv rac{k_+}{p_+}=rac{k_0+k_z}{p_0+p_z}pproxrac{k_z}{p}$$
 $k_z,\ p\gg m,\ m-$  nucleon mass  $x=1,2,3,...,A$ 

The borders increase with *p* 



#### Fragmentation of target nucleus

$$x \equiv \frac{k_{-}}{p_{-}} = \frac{\tilde{k}_{0} - \tilde{k}_{z}}{m} = \frac{\sqrt{\tilde{k}_{z}^{2} + k_{\perp}^{2} + \mu^{2}} - \tilde{k}_{z}}{m}$$
$$\tilde{k}_{z} = -\frac{xm}{2} + \frac{k_{\perp}^{2} + \mu^{2}}{2xm}$$



The borders are fixed at p>>m

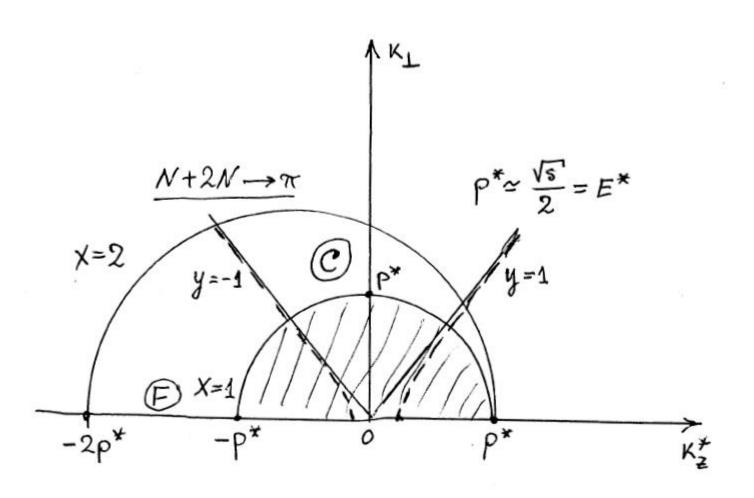
### Different cumulative variables

$$x = \frac{k_+}{p_+}$$
 - light cone variable  $x_F = \frac{k_z}{k_z^{max}}$  - Feynman variable  $M_f^{min} = X m_N$  - cumulative number

$$x \approx x_F \approx X \text{ at } s \to \infty$$

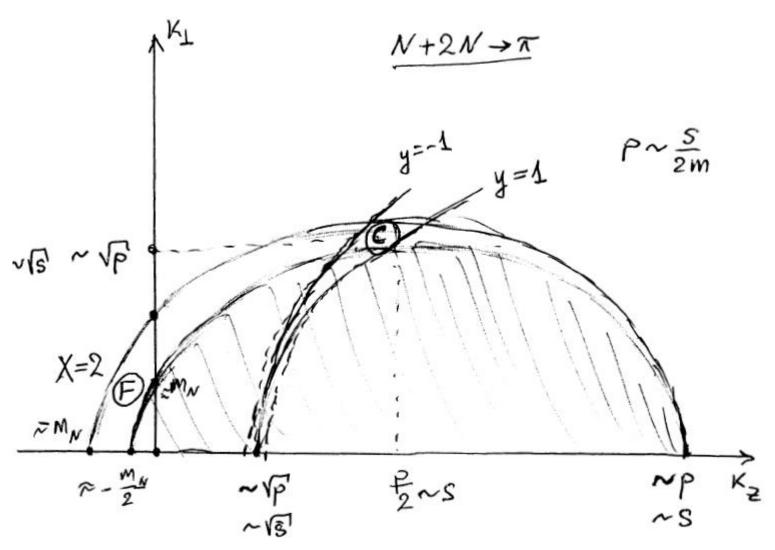
$$\frac{m_N^2}{E^{*2}} = \frac{4m_N^2}{s}$$

# New cumulative region – central rapidities and large transverse momenta (in the c.m. system)



#### New cumulative region -

 central rapidities and large transverse momenta (in the fragmentating nucleus rest system)



## Experimental data on cumulative production in pA collisions in nucleus fragmentation region

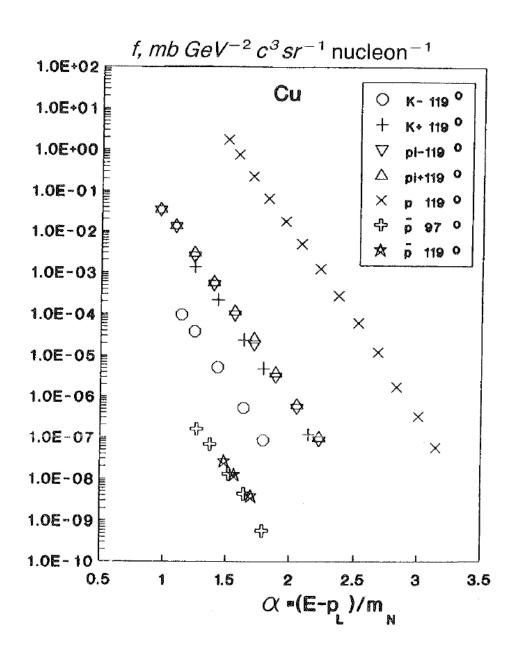
```
S.V. Boyarinov et al., Sov.J.Nucl.Phys. 46, 871 (1987)
```

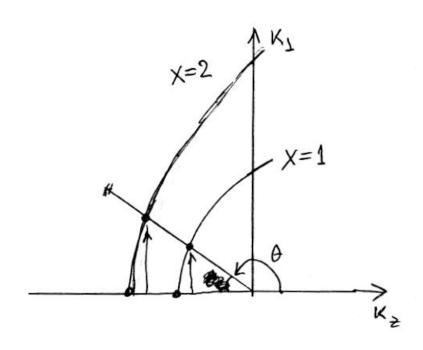
- S.V. Boyarinov et al., Physics of Atomic Nuclei 57, 1379 (1994)
- S.V. Boyarinov et al., Sov.J.Nucl.Phys. **55**, 917 (1992)

To estimate the yield of cumulative particles with large transverse momenta at central rapidities we use the parametrization of the experimental data on the production of cumulative pions and protons in p+A reactions in the region of fragmentation of the nucleus at the incident proton energy of 10.14 GeV in the laboratory frame ( $\sqrt{s_{NN}}$  = 4.56 GeV).

$$f(X, k_T) = (E/A)(d\sigma/d^3k)$$
 - the relativistically invariant quantity

$$f(X) = C(\theta)exp(-X/X_0)$$
 X<sub>0</sub> is 0.139 for pions and 0.135 for protons.





$$f_1(\mathbf{k}_{\mathrm{T}}) = exp(-\mathbf{k}_{\mathrm{T}}^2/\langle \mathbf{k}_{\mathrm{T}}^2 \rangle) \qquad \qquad f_2(\mathbf{k}_{\mathrm{T}}) = exp(-2\mathbf{k}_{\mathrm{T}}/\langle \mathbf{k}_{\mathrm{T}} \rangle),$$

The values of  $\langle k_T^2 \rangle$  and  $\langle k_T \rangle$  depend on X !!!

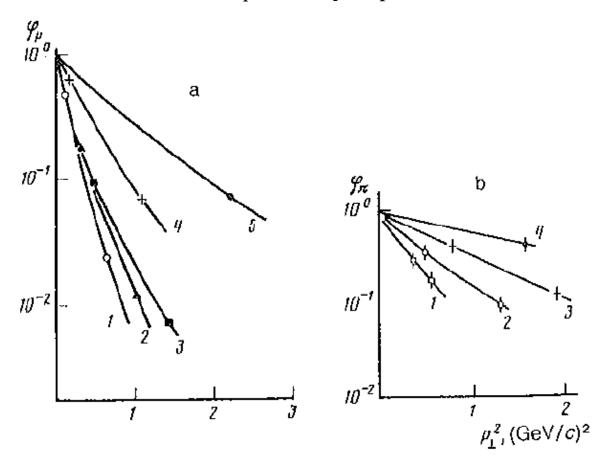
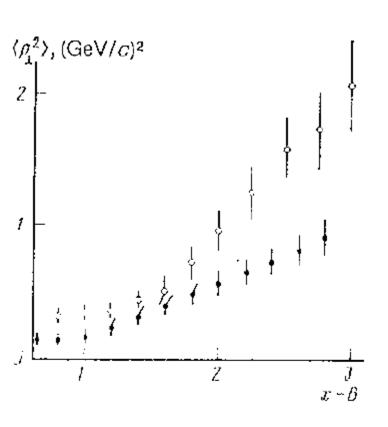
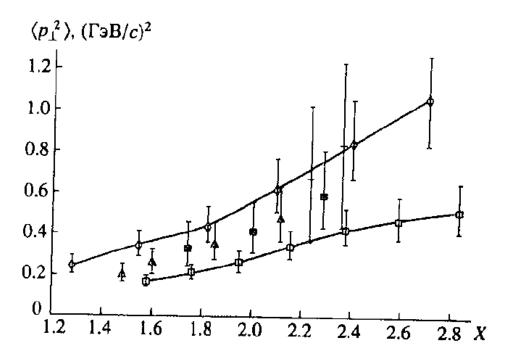


FIG. 5. Graphs of  $\varphi(p_1^2) = f(x, p_1^2)/f(x,0)$  for constant x: (a)—protons, 1-x = 1.4, 2-x = 1.6, 3-x = 1.8, 4-x = 2.5, 5-x = 3.5; (b)—pions, 1-x = 0.8 - 1.2, 2-x = 1.6, 3-x = 2.0, 4-x = 3.0.



875

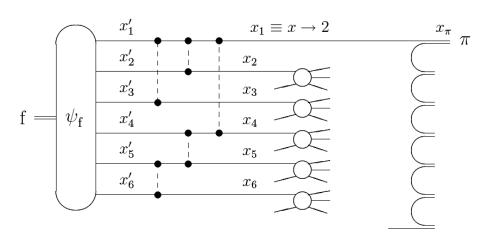


**Рис. 3.** Зависимость среднего квадрата поперечного импульса  $\langle p_{\perp}^2 \rangle$  от кумулятивного числа X для p,  $\pi^{\pm}$ ,  $K^+$ ,  $K^-$  и  $\bar{p}$ . Точки:  $\Box - p$ ,  $\diamondsuit - \pi^{\pm}$ ,  $\triangle - K^+$ ,  $\blacksquare - K^-$ ,  $+ - \bar{p}$ . Соответствующие точки для p и  $\pi^{\pm}$  соединсны для наглядности ломаными линиями.

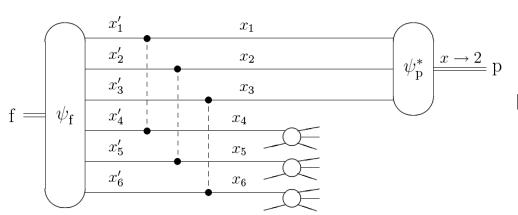
FIG. 6. Mean square transverse momentum as a function of x:  $\bigcirc$ —protons, B = 1;  $\bigcirc$ —pions, B = 0.

Sov. J. Nucl. Phys. 46 (5), November 1987

#### Coherent Quark Coalescence and Production of Cumulative Protons



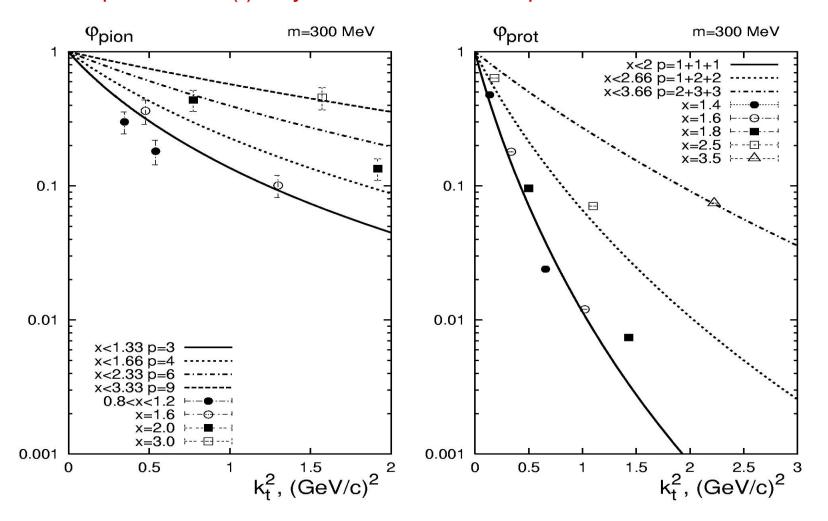
the cumulative pion production by hadronization of one fast quark M.A. Braun, V.V. Vechernin, Nucl.Phys.B 427, 614 (1994); Phys.Atom.Nucl. 60, 432 (1997); 63, 1831 (2000)



- the cumulative proton production by coherent quark coalescence mechanism: M.A. Braun, V.V. Vechernin, Nucl.Phys.**B 92**, 156 (2001); Theor.Math.Phys **139**, 766 (2004)

The last recalls the few nucleon short-range correlations in a nucleus L.L. Frankfurt, M.I. Strikmann, Phys. Rep. 76, 215 (1981); ibid 160, 235 (1988).

#### No free parameters (!) only m – the constituent quark mass: m = 300 MeV.



V. Vechernin, AIP Conference Proceedings 1701 (2016) 060020.

S.V. Boyarinov et al., Sov.J.Nucl.Phys. **46**, 871 (1987)

S.V. Boyarinov et al., Physics of Atomic Nuclei 57, 1379 (1994)

S.V. Boyarinov et al., Sov.J.Nucl.Phys. **55**, 917 (1992)

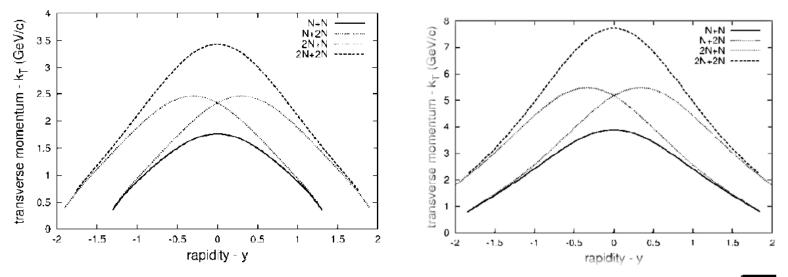


Figure 5. Kinematic boundaries of the cumulative region at central rapidities for the yield of protons at  $\sqrt{s_{NN}}$  = 4GeV (left panel)  $\pi$  8 GeV (right panel).

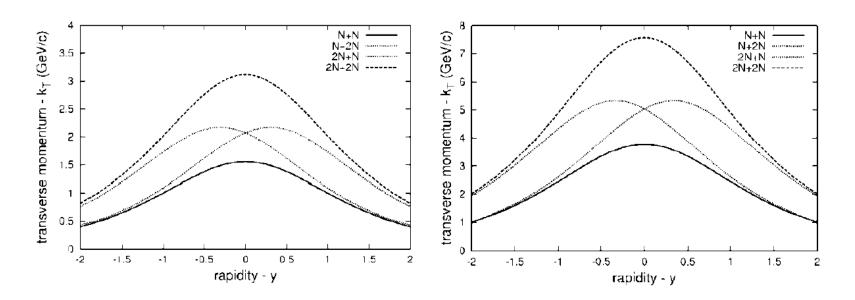
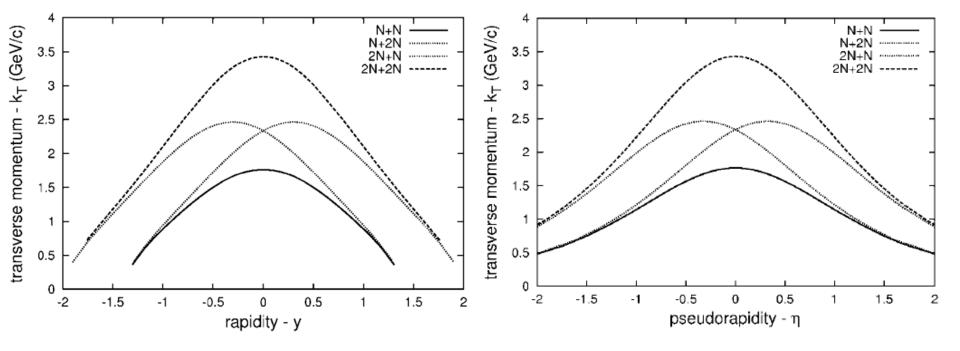


Figure 6. The same as in Fig. 5, but for the yield of pions.



Kinematic boundaries for the yield of cumulative protons at an initial energy  $\sqrt{s_{NN}}$  = 4 ГэВ, as a function of rapidity and pseudorapidity

#### the relativistically invariant quantity

$$f(y, k_T) \equiv \frac{E}{A} \frac{d\sigma}{d^3 \mathbf{k}} = \frac{1}{A} \frac{d\sigma}{\pi \, dy \, dk_T^2}$$

$$\langle n \rangle_{pAu} \, \sigma_{pAu}^{tot} = \pi \int_{-1}^{1} dy \int_{X_{min}}^{\infty} dX \, \frac{dk_T^2}{dX} \, f(y, k_T)$$

$$\sigma_{pAu}^{tot} = 2 \text{ bn}$$

### The multiplicity of cumulative particles with X> 1.6 in the rapidity acceptance of -1 <y <1 in pAu collisions

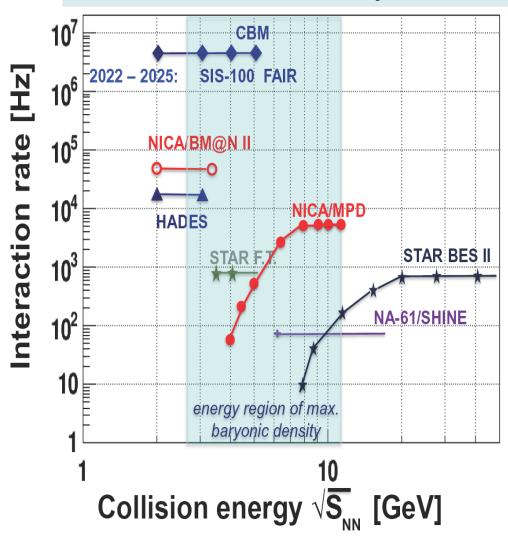
Table 5. Estimation of the multiplicity of cumulative pions and protons with X>1.6 at mid rapidities in p+Au collisions at  $\sqrt{s_{NN}}$  = 4 and 8 GeV.

$\sqrt{s_{NN}}$	4 GeV		8 GeV	
k <sub>T</sub> -fit	Gaussian	Exponent	Gaussian	Exponent
$\langle n_{\pi} \rangle_{pAu}$	5· 10 <sup>-5</sup>	2.10-4	2· 10 <sup>-11</sup>	$1.3 \cdot 10^{-5}$
$\langle n_p \rangle_{pAu}$	$7 \cdot 10^{-5}$	3.10-3	9· 10 <sup>-15</sup>	4· 10 <sup>-7</sup>

#### p+Au => Au+Au

Based on the estimates made for the multiplicity of cumulative particles with large transverse momenta at mid rapidities in p+Au collisions, we can obtain estimates for their multiplicity in this region in the Au+Au reaction. When replacing an incident proton with a nucleus, the number of projectile nucleons interacting with the flucton in another nucleus increases, that can be taken into account by introducing the corresponding factor  $\gamma$ . The value of this factor was estimated through the ratio of the number of nucleon-nucleon collisions in p+Au and Au+Au reactions:  $\gamma_{coll} = \langle N_{coll} \rangle_{AuAu} / \langle N_{coll} \rangle_{pAu}$ , which was chosen equal to 20. The obtained estimates for the multiplicity of cumulative particles with X>1.6 at mid rapidities in Au+Au collisions at the NICA collider energies are given in Table 6. In performing these estimates, we, of course, took into account the symmetric contribution when the flucton in the first nucleus interacts with the nucleon in the second nucleus. Note also that for now, we leave without consideration a new physically interesting contribution arising from flucton-flucton scattering as an object for future research.

#### **Present and future HI experiments**



V. Kekelidze, A. Kovalenko, R. Lednicky, V. Matveev, I. Meshkov, A. Sorin, G. Trubnikov, Feasibility study of heavy-ion collision physics at NICA, Nuclear Physics A 967 (2017) 884–887.

### Cumulative yields at NICA

Table 6. Estimation of the multiplicity and yield of cumulative pions and protons with X>1.6 at mid rapidities in Au+Au collisions at  $\sqrt{S_{NN}}$  = 4 and 8 GeV due to nucleon-flucton scattering.

$\sqrt{S_{NN}}$	4 GeV		8 GeV	
k <sub>T</sub> -fit	Gaussian	Exponent	Gaussian	Exponent
$\langle n_{\pi} \rangle_{AuAu}$	$2 \cdot 10^{-3}$	$8 \cdot 10^{-3}$	$9 \cdot 10^{-10}$	$5 \cdot 10^{-4}$
$\langle n_p \rangle_{AuAu}$	3· 10 <sup>-3</sup>	1.1 • 10 <sup>-1</sup>	$4 \cdot 10^{-13}$	1.6· 10 <sup>-5</sup>
$\langle Y_{\pi} \rangle_{AuAu}$	50	200	2· 10 <sup>-3</sup>	1300
$\langle Y_p \rangle_{AuAu}$	70	2700	9· 10 <sup>-7</sup>	40

Taking into account the fact that the luminosity of the NICA collider at the energy  $\sqrt{s} = 4$  GeV will be 100 times lower than at the energy  $\sqrt{s} = 8$  GeV, we obtain estimates of the yields of cumulative particles, Y, for 1 hour of collider operation, which are given in table.6.

Here we took also into account the reduction of the final statistics by the factor of 10 in the process of an event selection by various triggers and an interaction vertex position.

## A completely different relationship between the yield of protons and pions in a new cumulative region of mid rapidities and large transverse momenta

(compared to the previously studied nucleus fragmentation region, where the p/ $\pi$  ratio is of the order of  $10^4$  and the yield of cumulative protons is dominant)

In the new region of mid rapidities and large transverse momenta:

- at initial energy  $\sqrt{s_{NN}}$  = 4 GeV their yields become approximately the same order of magnitude.
- at energy  $\sqrt{s_{NN}}$  = 8 GeV the yield of cumulative pions is already almost two orders of magnitude higher than the yield of protons with the same cumulative number X.

Theoretically, it can be explained by different mechanisms of the formation of these cumulative particles - the coherent coalescence (recombination) of three flucton quarks for a proton and the fragmentation of one flucton quark for a pion. Observation of this impressive effect in the production of cumulative particles with large transverse momenta at mid rapidities with the MPD setup using a vertex detector would allow us to verify these theoretical ideas about the mechanisms of particle formation in the cumulative region.

### A role of the MPD vertex detector in the investigation of the cumulative production

V.I. Zherebchevsky, V.P. Kondratiev, V.V. Vechernin, S.N. Igolkin, The concept of the MPD vertex detector for the detection of rare events in Au+Au collisions at the NICA collider (accepted for publication in NIM).

We see that in the framework of the assumption of the Gaussian dependence of the yields of cumulative particles on the transverse momentum, the study of a particle production in the cumulative region at the projected luminosity will be possible only at the energy of  $\sqrt{s} = 4$  GeV whereas the observation of cumulative production at higher energy requires an increase in the luminosity by at least 3 orders of magnitude to L=10^30 cm^-2 s^ -1 for heavy ion collisions, i.e. to the level expected to be reached in 2022-25 at the SIS-100 in FAIR.

At high collider luminosity (at future upgrades of the NICA collider) it should be also taken into account the inflence of the pile-up effects on the obtained results. This is particularly important for the registration of the particles formed from fragmentation of the flucton residue.

O.Denisovskaya, K.Mikhailov, et. al., Dense cold nuclear matter study with cumulative trigger, arXiv:0911.1658 (2009).

A. Stavinskiy, Dense cold matter with cumulative trigger, Physics of Particles and Nuclei Letters 8 (2011) 912.

### A role of the MPD vertex detector in the investigation of the cumulative production

The MPD vertex detector with high spatial resolution is needed to remove of all particle tracks coming from the other collision vertices which distort the particle spectrum from fragmentation of the flucton residue.

For example, at the mentioned increased luminosity, L=10^30 cm^-2 s^-1 for heavy ion collisions, the average number of inelastic Au-Au interaction, occurring during the collisions of two bunches for the NICA setup, will be close to 1, instead of 0.5\*10^-3 as is currently planned. Supposing their event-by-event Poissonian distribution we can estimate the probability that one more Au-Au interaction vertex will occure closer than at a given distance I along the z axis to the cumulative particle production vertex.

As a result we found that the probability to have another Au-Au interaction vertex at a distance closer than 0.5 and 0.1 mm is equal to 0.18% and 0.037% respectively for the NICA setup.

This indicates the need to use the future internal vertex tracker at MPD for the suppression of the contribution from the event pile-up when registering the particles formed from fragmentation of the flucton residue.

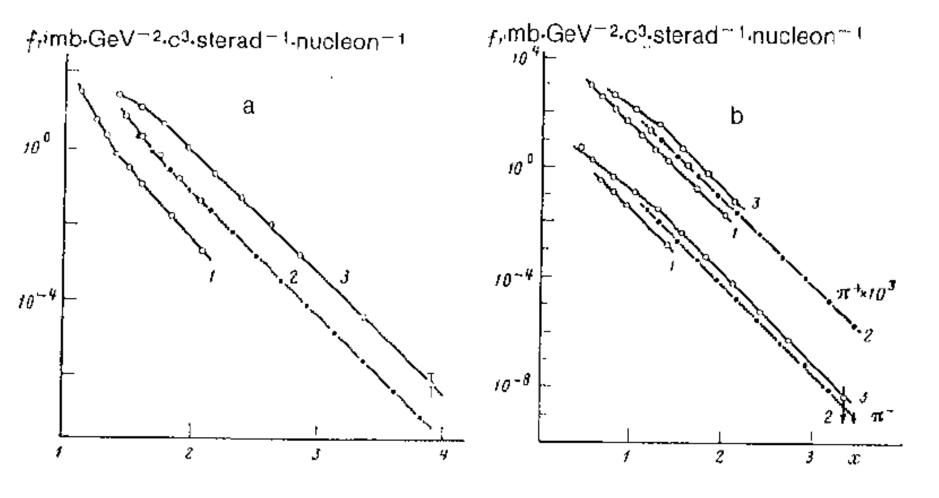
#### Conclusions

- 1. The prediction of a completely different relationship between the yield of protons and pions in a new cumulative region of mid rapidities and large transverse momenta.
- at initial energy  $\sqrt{s_{NN}}$  = 4 GeV their yields become approximately the same order of magnitude.
- at energy  $\sqrt{s_{NN}}$  = 8 GeV the yield of cumulative pions is already almost two orders of magnitude higher than the yield of protons with the same cumulative number X
- (whereas in the previously studied nucleus fragmentation region the p/ $\pi$  ratio is of the order of  $10^4$  and the yield of cumulative protons is dominant).
- => The confirmation of the different mechanisms of the formation of these cumulative particles from flucton.
- 2. The using the future internal vertex tracker at MPD for the suppression of the contribution from the event pile-up when registering the particles formed from fragmentation of the flucton residue.
- => The confirmation of the flucton mechanism of the cumulative particle production.

### Acknowledgments

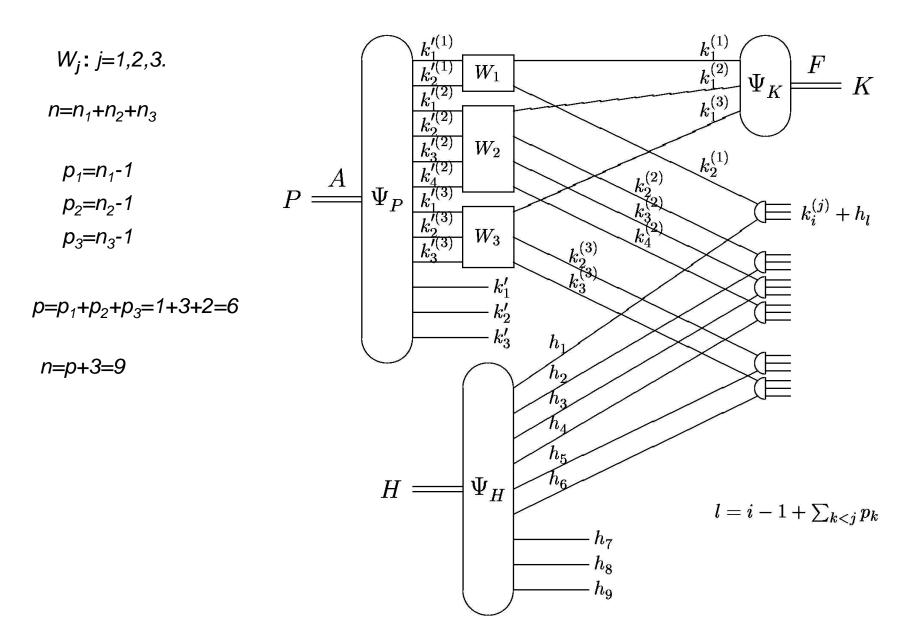
This research was funded by the Russian Foundation for Basic Research, project number 18-02-40075.

## Backup slides



874 Sov. J. Nucl. Phys. 46 (5), November 1987

FIG. 4. Graph of f as a function of x for different angles of emission of the particle from Pb and Ta: (a)—protons,  $1-\theta=90^\circ$ ,  $2-\theta=120^\circ$ ,  $3-\theta=180^\circ$ ; (b)—pions, our data, O—data from Refs. 4 and 13.



$$\sigma_{pion}(x, k_{\perp}; p) = C(p) (x_{frag} - x)^{2p-1} f_p \left(\frac{k_{\perp}}{m}\right)$$

$$x < x_{frag}(p) = 1/3 + p/3$$

M.A. Braun, V.V. Vechernin, Phys. Atom. Nucl. 63, 1831 (2000)

p=n-1

$$\sigma_{prot}(x, k_{\perp}; p_1, p_2, p_3) = C(p_1, p_2, p_3) \left(x_{coal} - x\right)^{2p-1} f_{p_1}\left(\frac{k_{\perp}}{3m}\right) f_{p_2}\left(\frac{k_{\perp}}{3m}\right) f_{p_3}\left(\frac{k_{\perp}}{3m}\right)$$

$$x < x_{coal}(p) = 1 + p/3 , \qquad p = p_1 + p_2 + p_3$$

M.A. Braun, V.V. Vechernin, Theor. Math. Phys. 139, 766 (2004)

p=n-3

$$f_p(t) = 2\pi \int_0^\infty dz \, z J_0(tz) [zK_1(z)]^p$$

 $J_0(z)$  - the Bessel function,  $K_1(z)$  - the modified Bessel function.

$$(2\pi)^{-2} \int f_p(|\mathbf{b}|) d^2\mathbf{b} = (2\pi)^{-1} \int_0^\infty f_p(t) t dt = 1$$

Note that for p=1 it can be simplified to  $f_1(t)=4\pi/(t^2+1)^2$ 

$$e^{-D_s x} = 10^2,$$
  
  $\approx 7. \quad x = -2/3$ 

$$\varphi_{pion}(k_{\perp}, p) \equiv \sigma_{pion}(x, k_{\perp}; p) / \sigma_{pion}(x, 0; p) = f_p\left(\frac{k_{\perp}}{m}\right) / f_p(0)$$

$$\varphi_{prot}(k_{\perp}, p) \equiv \sigma_{prot}(x, k_{\perp}; p) / \sigma_{prot}(x, 0; p)$$

$$\varphi_{prot}(k_{\perp}, p) = \frac{\sum_{p_1, p_2, p_3} \delta_{p \ p_1 + p_2 + p_3} C(p_1, p_2, p_3) f_{p_1} \left(\frac{k_{\perp}}{3m}\right) f_{p_2} \left(\frac{k_{\perp}}{3m}\right) f_{p_3} \left(\frac{k_{\perp}}{3m}\right)}{\sum_{p_1, p_2, p_3} \delta_{p \ p_1 + p_2 + p_3} C(p_1, p_2, p_3) f_{p_1}(0) f_{p_2}(0) f_{p_3}(0)}$$

$$\varphi_{prot}(k_{\perp}, p_1, p_3, p_3) \equiv \frac{\sigma_{prot}(x, k_{\perp}; p_1, p_2, p_3)}{\sigma_{prot}(x, 0; p_1, p_2, p_3)} = \frac{f_{p_1}\left(\frac{k_{\perp}}{3m}\right)}{f_{p_1}(0)} \frac{f_{p_2}\left(\frac{k_{\perp}}{3m}\right)}{f_{p_2}(0)} \frac{f_{p_3}\left(\frac{k_{\perp}}{3m}\right)}{f_{p_3}(0)}$$

No free parameters (!) only m – the constituent quark mass:  $m = 300 \, MeV$ .